





Intro and Agenda

ITAM Review Salary Survey 2022

- 1. Skills
- 2. Salaries
- 3. Teams
- N=119
- 4th Salary Survey (2014, 2017, 2019, 2022)





Gerrit Gipmans

- Part of the SAM industry for 16 years
- · Specialized in SAM Managed Services
- 7 years experience as Global License Manager
- Joined USU in October 2013
 Today responsible as PM for USU's SAM Service Portfolio

Martin Thompson

- Founder ITAM Review
- Founder ITAM Forum
- Volunteer (Evangelism), WG21
- Author Practical ITAM

GOLD SPONSOR



Your skills

| | 2022 | 2019 | Change |
|------------|------|------|--------|
| Desktop | 8.15 | 7.86 | 3.7% |
| Datacentre | 7.55 | 6.59 | 14.6% |
| Cloud | 6.12 | 5.75 | 6.4% |
| Mobile | 5.17 | 5.02 | 3.0% |



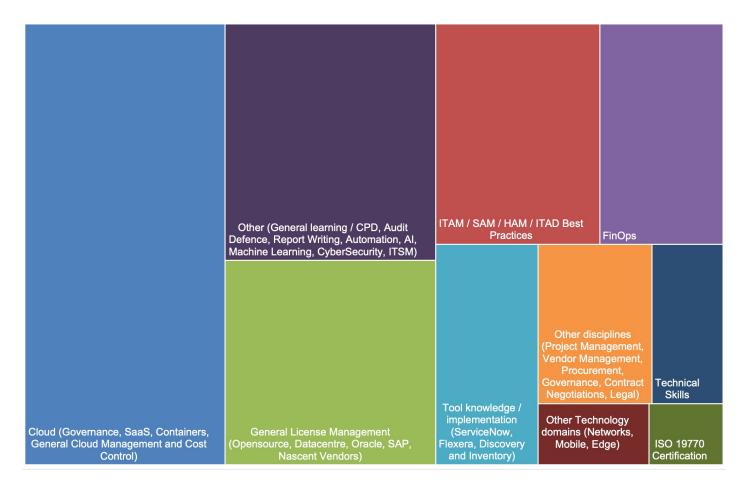
2019



Skill Strengths

| | 2022 | 2019 | Change |
|-----------------------------------|------|------|--------|
| Working with Stakeholders | 8.31 | 7.84 | 6.0% |
| Reporting and Analysis | 8.28 | 7.95 | 4.2% |
| ITAM Best Practices | 8.13 | 7.6 | 7.0% |
| Data processing | 8.06 | 7.53 | 7.0% |
| Managing Entitlement | 7.88 | 7.44 | 5.9% |
| Licensing Expertise | 7.85 | 7.65 | 2.6% |
| Audit Defence | 7.77 | 7.07 | 9.9% |
| Vendor Management | 7.75 | | New |
| Technical Skills and Knowledge | 7.69 | 7.41 | 3.8% |
| Administration of Tools | 7.43 | 6.85 | 8.5% |
| Project Management | 6.89 | 6.77 | 1.8% |





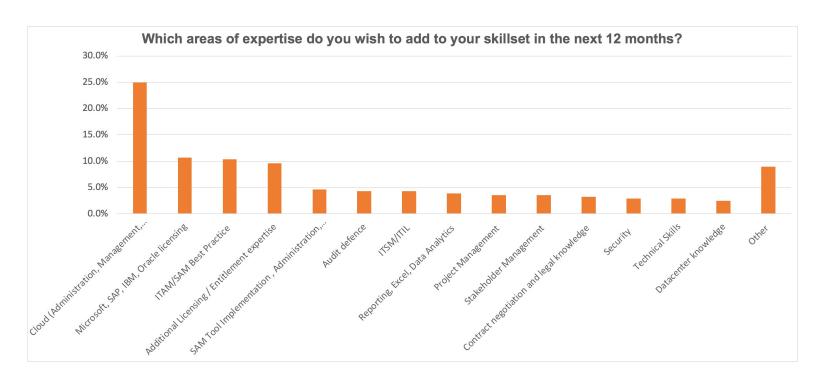
Which areas of expertise do you wish to add to your skillset in the next 12 months?

GOLD SPONSOR

SERVICENOW.



2019 Comparison





Skills Summary

- Skills and confidence improving
- Cloud skills and salary growth
- FinOps & ISO Certification



Salaries Growth

Average Salary

| | | 2022 | 2019 | | Change |
|-----|----|---------|------|---------|--------|
| UK | £ | 72,282 | £ | 62,026 | 16.5% |
| USA | \$ | 136,227 | \$ | 106,871 | 27.5% |

n=119

GOLD SPONSOR

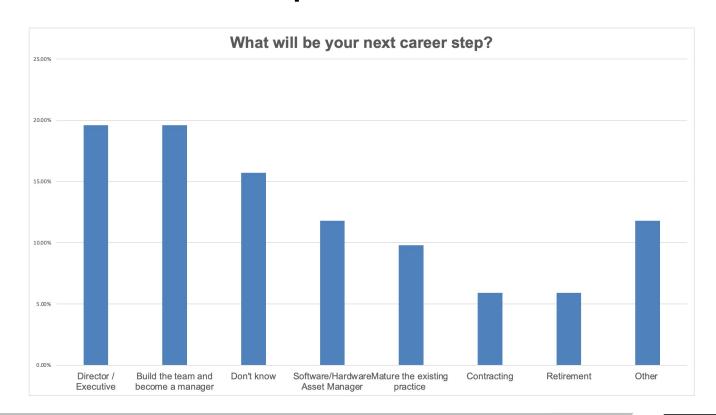


How long does it take to hire?





Your next career step?



(Other = Architecture, Consulting, different end user organization, CIO, FinOps practitioner, move out of SAM)

GOLD SPONSOR

SERVICENOW.



Salaries Summary

- Salary growth accelerating
- USA skills shortage
- Harder to find people, and more of you are hiring
- Loyalty to the profession



Team Size and Responsibility

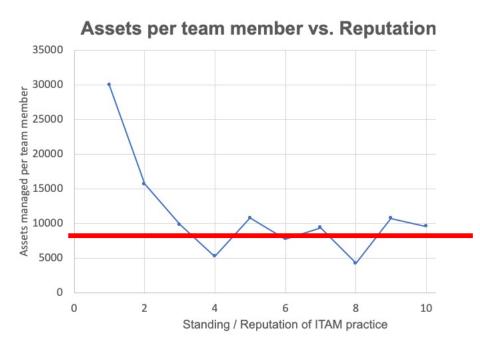
| | 2022 | 2019 | Change |
|--------------------------------|------|------|--------|
| Average team size | 5.64 | 4.53 | 24.5% |
| Average assets per team member | 8785 | 9181 | -4.3% |

n=119

\$13,850,824 Software Spend per team member

GOLD SPONSOR





Reputation of ITAM within your business

Whereby

1- Not/know / weak

10 - Senior level engagement / strong

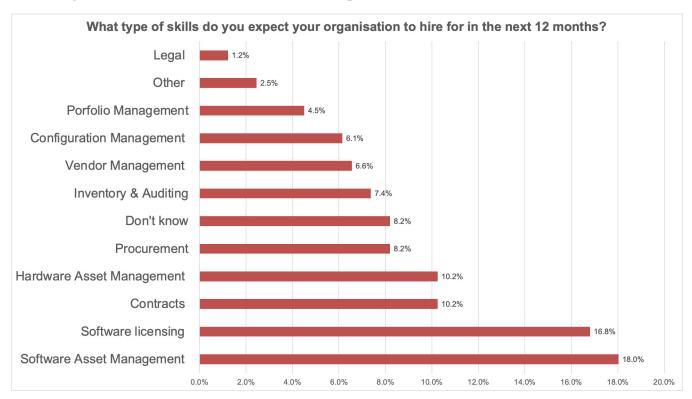
1-5 Reputation Score14,318 Assets per team member

6- 10 Reputation Score 8,357 Assets per team member

2019



How are you expanding the team?





2019 Comparison





Teams Summary

- Team size growth, assets per team member decline = better resourced teams?
- SAM and Licensing still in high demand



Questions



GOLD SPONSOR



Thank you

GOLD SPONSOR